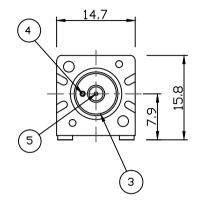
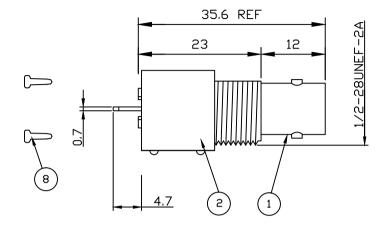
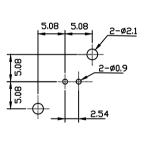
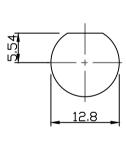
RoHS COMPLIANT



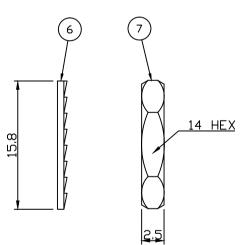












Note: To be supplied with Mounting Screws.

Electrical Characteristics

Nominal Impedance: 50 ohms Frequency Range: DC to 1 GHz VSWR: 1.3:1 maximum Insertion Loss: 0.2 dB at 1 GHz

Operating Voltage (rms): 500 V maximum at sea level Dielectric Withstand Voltage (rms): 1500 V maximum at sea level Contact Resistance: 3.0 milliohms maximum 5000 megohms minimum Insulation Resistance:

Mechanical Characteristics

500 cycles minimum Mating Cycles: Conform to MIL-C-39012 Interface Dimensions:

Environmental Characteristics

-55 °C to +85 °C Temperature Range:

REF.	DESCPIPTION	MATERIAL	PLATING
1	Shell	Zinc Alloy	Nickel
2	Body	P.B.T. White	
3	Insulator	PE-606	
4	Ground terminal	Copper Tin	Tin
5	Socket contact	Phosphor Bronze	Gold
6	Lock washer	Steel	Nickel
7	Hex Nut	Brass	Nickel
8	Screw	Steel	Nickel

Dimension/Title/Material Update	JC	6	07 Oct 15
Drawing Update	C	5	10 Sept 15
ECN 2015-007	JC	4	11 Aug 15
PCB Layout	MS	3	28 Aug 09
CAD Issue	SN	2	07 Feb 02
First Issue	DH	1	06 Jan 98
DESCRIPTION OF REVISION	APPVD	ISS	DATE



CINCH CONNECTIVITY SOLUTIONS 11 Bilton Road, Chelmsford, Essex, CM1 2UP, UK.

Tel: +44 (0) 1245 359515 Fax: +44 (0) 1245 358938

5	SCALE: Not To Scale DIMENSIONS: mm TOLERANCES: ± 0.2mm unless otherwise stated	DRAWN BY:	S Nash
		CHECKED BY:	S Nash
		APPROVED BY:	M Nielsen
		DATE:	07 Feb 02

Insulated BNC Vertical PCB Mount Jack. Self-tap PBT body with supplied screws.

PART NUMBER:

VBI302

PAGE: 1 of 1