



SERIES: VFM-XX | DESCRIPTION: DC EMI FILTER

FEATURES

- compact size
- suitable for use with wide range of dc-dc converters
- reduces common and differential mode noise



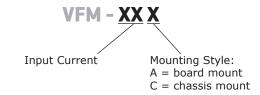


MODEL	input voltage	input surge voltage ¹	input current	isolation voltage ²
	range (Vdc)	nominal (Vdc)	max (A)	min (Vdc)
VFM-10A	0 ~ 75	100	10	1,500
VFM-15C	0 ~ 75	100	15	1,500
VFM-20A	0 ~ 75	100	20	1,500
VFM-25C	0 ~ 36	50	25	1,500

Note:

For 100 ms.
 Input to ground, output to ground.

PART NUMBER KEY



SPECIFICATIONS

parameter	conditions/description	min	nom	max	units
isolation voltage	input to ground, output to ground	1,500			Vdc
isolation resistance	input to ground, output to ground	107			Ω
dc resistance	total for two legs		16		mΩ

ENVIRONMENTAL

parameter	conditions/description	min	nom	max	units
operating temperature		-40		100	°C
case temperature				100	°C
storage temperature		-40		100	°C
cooling	natural convection				

MECHANICAL

parameter	conditions/description	min	typ	max	units
dimensions	VFM-10A: $2.00 \times 1.00 \times 0.46$ [$50.8 \times 25.4 \times 11.7$ mm] VFM-15C: $4.06 \times 3.11 \times 0.89$ [$103.2 \times 79 \times 22.7$ mm] VFM-20A: $2.00 \times 1.60 \times 0.50$ [$50.8 \times 40.6 \times 12.7$ mm] VFM-25C: $4.06 \times 3.11 \times 0.89$ [$103.2 \times 79 \times 22.7$ mm]			inch inch inch inch	
case material	VFM-10A & VFM-20A: black plastic VFM-15C & VFM-25C: black coated steel				

MECHANICAL DRAWING

VFM-10A

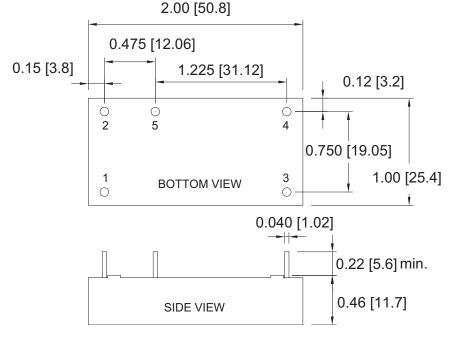
units: inch [mm]

tolerance: inches: $x.xx = \pm 0.02$, $x.xxx = \pm 0.010$

mm: $x.x = \pm 0.5$, $x.xx = \pm 0.25$

pin size: 0.04 [1.02]

PIN CONNECTIONS				
PIN Function				
1	+Vin			
2	-Vin			
3	+Vout			
4	-Vout			
5	GND			



MECHANICAL DRAWING (CONTINUED)

VFM-20A

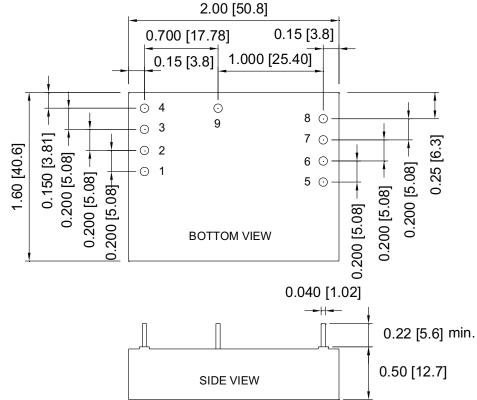
units: inch [mm]

tolerance: inches: $x.xx = \pm 0.02$, $x.xxx = \pm 0.010$

mm: $x.x = \pm 0.5$, $x.xx = \pm 0.25$

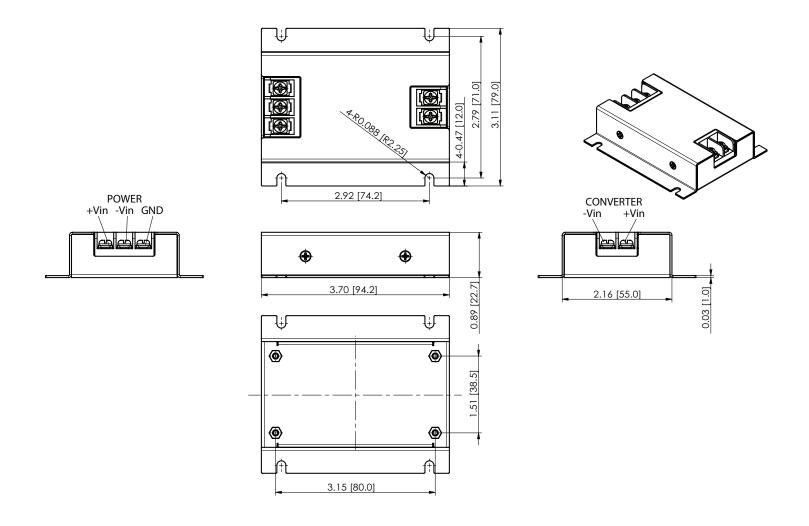
pin size: 0.04 [1.02]

PIN CONNECTIONS				
PIN	Function			
1	+Vin			
2	+Vin			
3	-Vin			
4	-Vin			
5	+Vout			
6	+Vout			
7	-Vout			
8	-Vout			
9	GND			

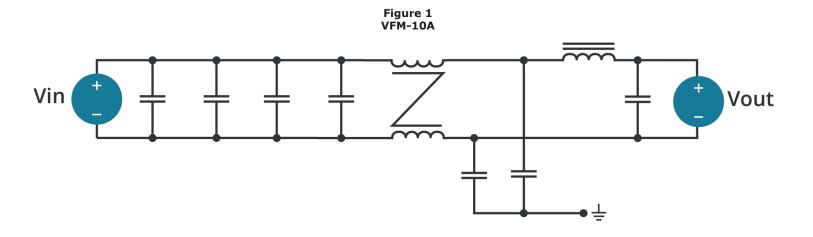


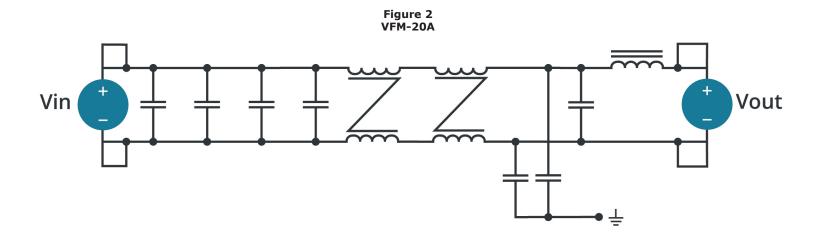
MECHANICAL DRAWING (CONTINUED)

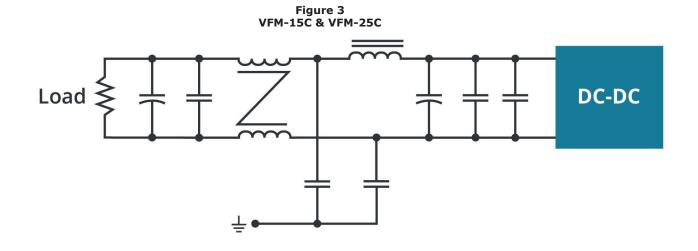
VFM-15C & VFM-25C



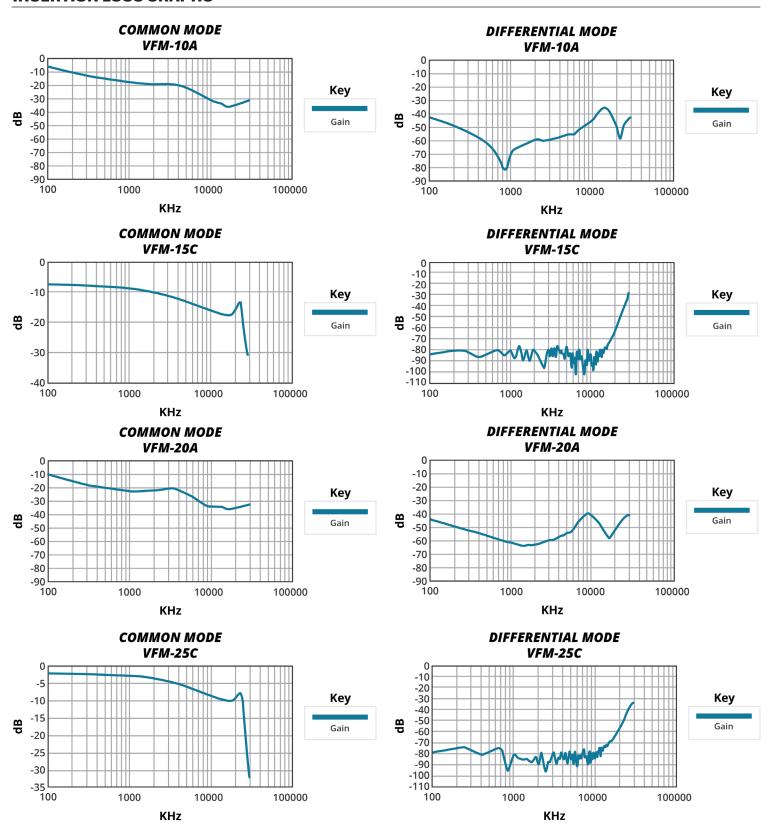
INTERNAL SCHEMATICS







INSERTION LOSS GRAPHS

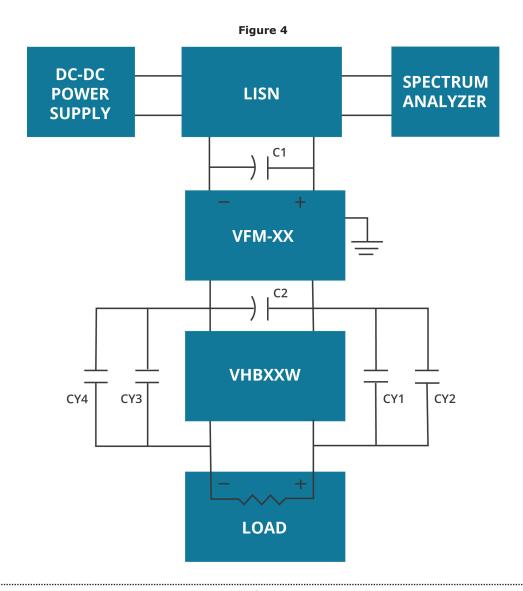


APPLICATION CIRCUIT

The following application note shows EN 55022 class B conducted emissions tests for the VFM-XX series EMI filters in series with a VHK or VHB series DC/DC converter and a purely resistive load. This information is for example only. Actual results may vary.

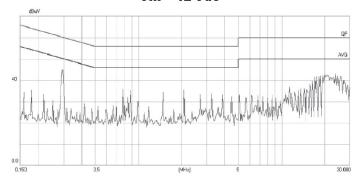
1) EMI Filtering - Connection Diagram

Filter Model (VFM-XX)	DC-DC Converter Model (VHXXXW)	C1	C2	CY1	CY2	СҮЗ	CY4
VFM-10A	VHB50W-Q24-S5	47 μF/100 V KY	•••	•••	•••	•••	•••
VFM-10A	VHB50W-Q48-S5	47 μF/100 V KY	•••	•••	•••	•••	•••
VFM-15C	VHK200W	•••	•••	•••	•••	•••	•••
VFM-20A	VHB150W-Q24-S5	47 μF/100 V KY	220 μF/100 V KY	1000 pF / 2 KV	•••	1000 pF / 2 KV	560 pF/2 KV
VFM-2UA	VHB150W-Q48-S5	•••	220 μF/100 V KY	1000 pF / 2 KV	•••	1000 pF / 2 KV	560 pF/2 KV
VFM-25C	VHK200W	•••	•••	•••	•••	•••	•••

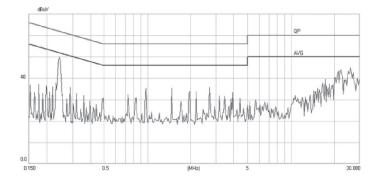


2) Conducted Emission Measurement

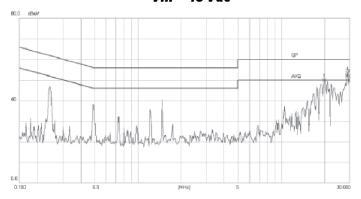
FILTER MODEL (VFM-10A) DC-DC CONVERTER MODEL: VHB50W-Q24-S5 Vin = 12 Vdc



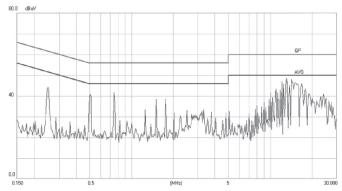
FILTER MODEL (VFM-20A) DC-DC CONVERTER MODEL: VHB150W-Q24-S5 Vin = 12 Vdc



FILTER MODEL (VFM-15C) DC-DC CONVERTER MODEL: VHK200W-Q48-S12 Vin = 48 Vdc



FILTER MODEL (VFM-25C) DC-DC CONVERTER MODEL: VHK200W-Q24-S12 Vin = 24 Vdc



REVISION HISTORY

rev.	description	date
1.0	initial release	01/01/2017
1.01	specification updated to a new CUI template	01/17/2022
1.02	pin connection table updated	05/11/2022
1.03	pin size updated in the pin connection table	06/14/2022
1.04	header updated on page 6	04/26/2023

The revision history provided is for informational purposes only and is believed to be accurate.



Headquarters 20050 SW 112th Ave. Tualatin, OR 97062 **800.275.4899**

Fax 503.612.2383 **cui**.com techsupport@cui.com

CUI offers a two (2) year limited warranty. Complete warranty information is listed on our website.

CUI reserves the right to make changes to the product at any time without notice. Information provided by CUI is believed to be accurate and reliable. However, no responsibility is assumed by CUI for its use, nor for any infringements of patents or other rights of third parties which may result from its use.