

## STEWART CONNECTOR UNSHIELDED 30 SERIES PLUG ASSEMBLY INSTRUCTIONS


## Assembly steps 1 - 8:




Remove approximately 1 inch of Cable Jacket



Untwist the pairs and Straighten the Wires




Position Wires into Correct Configuration (568-B Shown)




Trim Wire Ends at 90°, Approx. 9/16" From Jacket



Insert Wires Along Plug Top, Maintaining Correct Alignment



Inspect The Plug; Wires Should Be Visible from Plug Front



**Crimp Contacts and Strain Relief** 



**Construction Complete** 

Page 1 of 1 MN300015-A2